



# MODULAR EXTENSIBLE INPUT/OUTPUT (M-XIO) CONNECTORS AND CABLE ASSEMBLIES FOR OCP DC-MHS

Internal Cabled and Interconnect Solutions

TE Connectivity (TE) has rich experience in designing high-speed and high-power connectors and cable assemblies that enable us to expand our product portfolio to offers connectors compliant with the SFF-TA-1033 specification and the OCP (Open Computer Project) DC-MHS (Data Center – Modular Hardware System) M-XIO base specification.

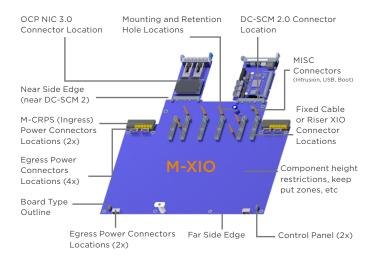
These M-XIO connectors integrating high speed signal and power (55A/660 watts) into one connector, provide a hybrid solution for both card edge PCB and cable solutions for different utilizations, and OCP DC-MHS provides a way to achieve server modularity.

### **INDUSTRY STANDARDS**

- SNIA/SFF industry standard SFF-TA-1033
- OCP DC-MHS M-XIO base specification
- M-XIO connectors are based on MCIO connectors which can be used as the standard internal cabling for PCIe Gen5/6.

### **OCP DC-MHS**

#### M-FLW Spec Scope Overivew



\*Source from Server/DC-MHS - OpenComputer

# TARGET APPLICATIONS

- Server and storage device
- Board-to-cable and board riser expansion

### **PRODUCT FEATURES**

- 0.6mm contact pitch surface mount technology (SMT) combination connector
- Supports  $85\Omega$  impedance applications.
- A combination form factor which includes two sets of 74 MCIO connector type pins, 12 sideband pins and 4 power pins
- PCIe Gen5 (32 GT/s NRZ) performance with a path to PCIe Gen6 (64 GT/s PAM4)
- Support card-edge PCB and cable assembly
- Multi-sourced with robust ecosystem

### **POWER CAPABILITY**

- Support 21A (252 watts) Power
- High power version support 34A (408 watts) and 55A (660 watts)

## CABLE ASSEMBLY OPTIONS

- M-XIO-to-cabled CEM for PCIe AIC (Add In Card)
- M-XIO-to-OCP NIC3.0 (4C+) for networking
- M-XIO-to-cabled EDSFF for storage
- M-XIO power cable assembly



## PLATFORMING AND SCALABILITY

- Flexible pinout arrangement allows for mix of differential signal pairs and low speed single-ended sidebands
- Scalable platform in power only/x8/x16 increments
  - Connector: 16p (power), 90p (x8+power), 164p (x16+power)
  - Plug: Straight, reverse straight, right angle, reverse right angle

### TE's M-XIO interconnect solution consists of:



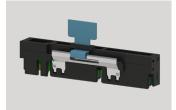
VERTICAL 21A POWER CONNECTOR




VERTICAL COMBO X8+21A POWER CONNECTOR




VERTICAL COMBO X16+ 21A POWER CONNECTOR



STRAIGHT COMBO X16+21A POWER PLUG



REVERSE STRAIGHT COMBO X16+21A POWER PLUG




RIGHT ANGLE COMBO X16+21A POWER PLUG



# **CABLE INTEROPERABILITY**

- Combo + Power AIC Application
- Combo + Power Right Angle Cable Application
- Separate a Power Cable and Right Angle 74 pins Cable application



# PART NUMBER DETAILS

#### Connectors

Part Description	TE Part Numbers					
	16 Position	90 Positions	164 Positions			
With Anti-Slant	-	2448565-1	2430438-1			
Without Anti-Slant	2457376-1	2448565-9	2430438-9			

#### **Cable Assemblies**

Part Description	Data Rate	Impedance	Bulk Cable	TE Part Numbers					
				16 Position		90 Positions		164 Positions	
				0.5 Meter	1 Meter	0.5 Meter	1 Meter	0.5 Meter	1 Meter
Straight Cable Plug	32G	85 Ohm	Discrete Pairs	2475379-1	2475379-2	2475380-1	2475380-2	2475381-1	2475381-2
Right Angle Cable Plug	32G	85 Ohm	Discrete Pairs	2475382-1	2475382-2	2475383-1	2475383-2	2475384-1	2475384-2
Straight to CEM Cable Plug	32G	85 Ohm	Discrete Pairs	-	-	-	-	2475386-1	2475386-2
Straight to EDSFF Cable Plug	32G	85 Ohm	Discrete Pairs	-	-	2475406-1	2475406-2	-	-
Straight to OCP NIC Cable Plug	32G	85 Ohm	Discrete Pairs	-	-	-	-	2475387-1	2475387-2
Right Angle to CEM Cable Plug	32G	85 Ohm	Discrete Pairs	-	-	-	-	2475389-1	2475389-2
Right Angle to EDSFF Cable Plug	32G	85 Ohm	Discrete Pairs	-	-	2475407-1	2475407-2	-	-
Right Angle to OCP NIC Cable Plug	32G	85 Ohm	Discrete Pairs	-	-	-	-	2475391-1	2475391-2

#### Contact your TE representative about custom cable assembly configurations.

#### te.com

TE, TE Connectivity and TE connectivity (logo) are trademarks owned or licensed by the TE Connectivity Ltd. family of companies. Other product names, logos, and company names mentioned herein may be trademarks of their respective owners.

The information given herein, including drawings, illustrations and schematics which are intended for illustration purposes only, is believed to be reliable. However, TE Connectivity makes no warranties as to its accuracy or completeness and disclaims any liability in connection with its use. TE Connectivity's obligations shall only be as set forth in TE Connectivity's Standard Terms and Conditions of Sale for this product and in no case will TE Connectivity be liable for any incidental, indirect or consequential damages arising out of the sale, resale, use or misuse of the product. Users of TE Connectivity products should make their own evaluation to determine the suitability of each such product for the specific application.

© 2023 TE Connectivity. All Rights Reserved.

10/23

